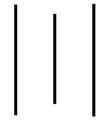
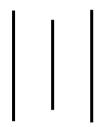
# DIVIDEND AND ITS IMPACT ON SHARE MARKET PRICE: IN THE CONTEST OF NEPAL



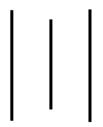
by Sita Gurung Saraswati Multiple Campus

Campus Roll No.: 40/063

T.U. Regd. No.: 7-2-32-470-2003



A Thesis Submitted to:
Office of the Dean
Faculty of Management
Tribhuvan University



In partial fulfillment of the requirement for the degree of Master of Business Studies (MBS)

Kathmandu, Nepal January 2011

### RECOMMENDATION

This is to certify the thesis
Submitted by:

## **Sita Gurung**

#### **Entitled**

# DIVIDEND AND IT'S IMPACT ON SHARE MARKET PRICE: IN THE CONTEST OF NEPAL

Has been prepared as approved by this department in the prescribed format of the faculty of management. This thesis is forwarded for examination.

|       | Nirmal Khadka             |
|-------|---------------------------|
|       | Lecturer                  |
|       | Thesis Supervisor         |
|       | Saraswati Multiple Campus |
|       | Lekhnath Marg, Thamel     |
|       |                           |
| Date: |                           |

#### VIVA-VOCE SHEET

We have conducted the viva-voce examination of the thesis presented by

Submitted by:

## **Sita Gurung**

#### **Entitled**

# DIVIDEND AND IT'S IMPACT ON SHARE MARKET PRICE: IN THE CONTEST OF NEPAL

And found the thesis to be original work of the student written according to the prescribed format. We recommend this thesis to be accepted as partial fulfillment of the requirement for Master of Business Studies (MBS)

### **Viva- Voce Committee**

| Chairperson Research Committee |  |
|--------------------------------|--|
| Thesis Supervisor              |  |
| Member (Expert)                |  |
| Member                         |  |
| Member                         |  |
| Date                           |  |

### **DECLARATION**

I hereby declare that the work reported in this thesis entitled "**Dividend and its Impact on Share Market Price: in the Contest of Nepal**" submitted to Office of the Dean, Faculty of Management, Tribhuvan University, is my original work done in the form of partial fulfillment of the requirement for the degree of Master of Business Studies (MBS) under the supervision of Lecturer Nirmal Khadka of Saraswati Campus, T.U.

.....

Sita Gurung Saraswati Multiple Campus

Campus Roll No.: 40/063

T.U. Regd. No.: 7-2-32-470-2003

ACKNOWLEDGMENT

I would like to express my deep and sincere thanks to my respective

thesis supervisors Nirmal Khadka Lecturer, Saraswati Multiple Campus for his

continuous guidance and valuable suggestions throughout my research work. I

am grateful to express profound gratitude to Associate Prof. Keshav Raj

Pantha, for his suggestions and encouragement. I express my sincere thanks to

my respected teachers of Management Department of Saraswati Multiple

Campus.

I like to express acknowledgment to administrative staff Mr. Bhairab

Pokharel, Mr. Narayan Gurung and all the Library staff of Saraswati Multiple

Campus for providing necessary information and data.

I like to express my special thanks to all of my friends in helping me to

complete this thesis specially Mr. Sabut Shrestha, Mr. Devendra Adhikari, and

Mr. Padam Shrestha.

Finally I would like to express special thanks to all my family members

for their kind support and suggestions to complete this thesis.

Sita Gurung

Saraswati Multiple Campus

Campus Roll No.: 40/063

T.U. Regd. No.: 7-2-32-470-2003

# TABLE OF CONTENTS

|      |   | Page No. |
|------|---|----------|
| Reco | ommendations                            | i        |
| Viva | Viva-Voce sheet                         |          |
| Decl | Declaration                             |          |
| Ackı | nowledgment                             | iv       |
| Tabl | e of Contents                           | V        |
| List | of Tables                               | viii     |
| List | of Figures                              | ix       |
| Abb  | reviations                              | X        |
| CHA  | APTER -I INRODUCTION 1-11               |          |
| 1.1  | General Background of the Study         | 1        |
|      | 1.1.1 Profiled of the sampled banks     | 6        |
| 1.2  | Statement of the Problem                | 7        |
| 1.3  | Objectives of the Study                 | 8        |
| 1.4  | Significance of the Study               | 8        |
| 1.5  | Limitation of the Study                 | 10       |
| 1.6  | Study Plan                              | 10       |
| CHA  | APTER – II REVIEW OF LITERATURE         | 12-40    |
| 2.1  | Conceptual Framework                    | 12       |
|      | 2.1.1 Dividend                          | 12       |
|      | 2.1.2 Dividend Payout schemes           | 13       |
|      | 2.1.3 Forms of Dividend                 | 15       |
|      | 2.1.4 Dividend Payment Procedure        | 20       |
|      | 2.1.5 Factors Affecting Dividend Policy | 20       |
| 2.2  | Review of Empirical Work                | 22       |
| 2.3  | Review of Majors Studies of Nepal       | 33       |

| 2.4 | Concluding Remarks  | 40    |
|-----|---|-------|
| CHA | APTER – III RESEARCH METHODOLOGY                                | 41-47 |
| 3.1 | Research Design   | 41    |
| 3.2 | Populations and Sample  | 41    |
| 3.3 | Sources of Data   | 41    |
| 3.4 | Data Collection Procedure                                       | 42    |
| 3.5 | Period Covered  | 42    |
| 3.6 | Tools for Analysis  | 42    |
|     | 3.6.1 Financial Tools   | 42    |
|     | 3.6.2 Statistical Tools   | 44    |
| СНА | APTER- IV DATA PRESENTATION AND ANALYSIS                        | 48-81 |
| 4.1 | Secondary Data Analysis   | 48    |
|     | 4.1.1 Earning Per Share   | 48    |
|     | 4.1.2 Dividend per Share  | 50    |
|     | 4.1.3 Market Price per Share                                    | 51    |
|     | 4.1.4 Dividend Payout Ratio                                     | 53    |
|     | 4.1.5 Dividend Yield Ratio                                      | 55    |
|     | 4.1.6 Simple Correlation and Regression Analysis                | 57    |
|     | 4.1.6.1 DPS AND EPS   | 57    |
|     | 4.1.6.2 MPS & DPS   | 58    |
|     | 4.1.6.3 MPS & DPR   | 61    |
|     | 4.1.7 Multiple Correlation & Regression Analysis                | 63    |
| 4.2 | Primary Data Analysis   | 65    |
|     | 4.2.1 Reason for Paying Dividend                                | 65    |
|     | 4.2.2 Effect of Dividend distribution On Market Price per share | 67    |
|     | 4.2.3 Factors for Dividend Practice                             | 68    |
|     | 4.2.4 Major Motive of Cash Dividend                             | 69    |
|     | 4.2.5 Dividend Practice Followed                                | 71    |
|     | 4.2.6 Indifferent by Nepalese Shareholder                       | 73    |

|                                    | 4.2.7 Suggestion in case of no cash to Pay Dividend | 74    |
|------------------------------------|---|-------|
|                                    | 4.2.8 Impact of Dividend on Liquidity               | 75    |
|                                    | 4.2.9 Suggestion for Dividend policy in Nepal       | 76    |
|                                    | 4.2.10 Reason to investment in share Capital        | 77    |
| 4.3                                | Major Finding of the Study                          | 79    |
|                                    |   |       |
| CHAPTER - V SUMMARY, CONCLUSIONS & |   |       |
|                                    | RECOMMENDATIONS                                     | 82-87 |
| 5.1 St                             | ummary  | 82    |
| 5.2 Conclusions                    |   | 84    |
| 5.3 Summary                        |   | 86    |
| Biblio                             | ography   |       |
| Appe                               | ndices  |       |

# LIST OF TABLES

| Table | e No. Title                                     | Page No. |
|-------|---|----------|
| 4.1   | Earnings per Share (EPS)                        | 48       |
| 4.2   | Dividend per Share (DPS)                        | 50       |
| 4.3   | Market Price per Share (MPS)                    | 52       |
| 4.4   | DPR Analysis                                    | 53       |
| 4.5   | DY Analysis                                     | 55       |
| 4.6   | Correlation Coefficient between DPS & EPS       | 57       |
| 4.7   | Regression Analysis of DPS & EPS                | 58       |
| 4.8   | Correlation Coefficient between MPS & DPS       | 59       |
| 4.9   | Regression Analysis of MPS & DPS                | 60       |
| 4.10  | Correlation Coefficient between MPS & DPR       | 61       |
| 4.11  | Regression Analysis of MPS & DPR                | 62       |
| 4.12  | Multiple Correlation Between MPS,EPS & DPS      | 63       |
| 4.13  | Multiple Regression Line of MPS,EPS & DPS       | 64       |
| 4.14  | Reason for paying Dividend                      | 66       |
| 4.15  | Effect of Dividend distribution on MPS          | 67       |
| 4.16  | Factors for Dividend Practice                   | 68       |
| 4.17  | Major Motive of Cash Dividend                   | 70       |
| 4.18  | Dividend Practice Followed                      | 71       |
| 4.19  | Indifferent By Nepalese Shareholder on dividend | 73       |
| 4.20  | Suggestion in case of no cash to pay Dividend   | 74       |
| 4.21  | Impact of Dividend on Liquidity                 | 75       |
| 4.22  | Suggestion for dividend Policy in Nepal         | 76       |
| 4.22  | Reasons to invest in Share Capital              | 78       |

## LIST OF FIGURES

| Figure No. Title |  | Page No. |
|------------------|--|----------|
| 4.1              | Earnings per Share                               | 49       |
| 4.2              | Dividend Per Share(Total)                        | 51       |
| 4.3              | Market Price per Share                           | 53       |
| 4.4              | Dividend Payout Ratio                            | 55       |
| 4.5              | Dividend Yield                                   | 56       |
| 4.6              | Reason for Paying Dividend                       | 67       |
| 4.7              | Impact of Paying Dividend                        | 68       |
| 4.8              | Factors for Dividend Practice                    | 69       |
| 4.9              | Major Motive of Cash Dividend                    | 71       |
| 4.10             | Dividend Practice Followed                       | 72       |
| 4.11             | Indifferent by Nepalese Shareholders on Dividend | 74       |
| 4.12             | Suggestion in case of no cash to pay Dividend    | 75       |
| 4.13             | Impact of Dividend on liquidity                  | 76       |
| 4.14             | Suggestion for Dividend Policy in Nepal          | 77       |
| 4.15             | Reason to invest in Share Capital                | 79       |

## **ABBREVIATIONS**

a : Regression Constant

b : Regression Coefficient

C.V. : Coefficient of Variation

DPR : Dividend Payout Ratio

DPS : Dividend per Share

DY : Dividend Yield

EPS : Earnings per Share

KBL: Kumari Bank Limited

MPS : Market Price per Share

NABIL: Nabil Bank Limited

NRB : Nepal Rastra Bank

P.E. : Probable Error

r : Correlation Coefficient

r<sup>2</sup> : Coefficient of Determination

S.D. : Standard Deviation